

43 Sparta Avenue Newton, NJ 07860

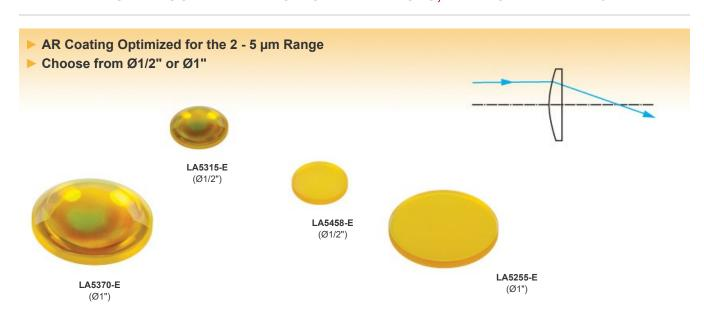
Sales: (973) 300-3000

www.thorlabs.com

LA5464-E - April 3, 2024

Item # LA5464-E was discontinued on April 3, 2024. For informational purposes, this is a copy of the website content at that time and is valid only for the stated product.

CALCIUM FLUORIDE PLANO-CONVEX LENSES, AR COATED: 2 - 5 mm



OVERVIEW

Features

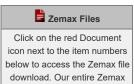
- Vacuum-Grade Calcium Fluoride Substrate
- Ø1/2" and Ø1" Versions Available
- Broadband AR Coating for the 2 -5 µm Range
- Focal Lengths from 20.0 mm to 1000.0 mm

Thorlabs' Ø1/2" and Ø1" Calcium Fluoride (CaF₂) Plano-Convex Lenses are

available with a broadband AR coating optimized for the 2 μ m to 5 μ m spectral range deposited on both surfaces. This coating greatly reduces the surface reflectance of the substrate, yielding an average transmission in excess of 95% over the entire AR coating range. See the *Graphs* tab for detailed information

Thorlabs also offers Uncoated CaF $_2$ Plano-Convex Lenses, which can be used over the range of 0.18 μm to 8 μm , and D-Coated CaF $_2$ Plano-Convex Lenses, which have a broadband AR coating for the 1.65 μm to 3.0 μm range.

 ${\rm CaF}_2$ is commonly used for applications requiring high transmission in the infrared and ultraviolet spectral ranges. The material exhibits a low refractive index, varying from 1.35 to 1.51 within its usage range of 180 nm to 8.0 μ m. Calcium fluoride is also fairly chemically inert and offers superior hardness compared to its barium fluoride, magnesium fluoride, and lithium fluoride cousins.



Catalog is also available.



Key Specifications					
Substrate Material	Vacuum-Grade Calcium Fluoride ^a				
AR Coating Range	2 - 5 μm				
Reflectance over Coating Range (Avg.)	<1.25%				
Diameter Tolerance	+0.00/-0.10 mm				
Thickness Tolerance	±0.1 mm				
Focal Length Tolerance	±1%				
Surface Quality	40-20 Scratch-Dig				
Surface Flatness (Plano Side)	N2				
Spherical Surface Power ^b (Convex Side)	3λ/2				
Surface Irregularity (Peak to Valley)	λ/2				
Centration	<3 arcmin				
Clear Aperture	>90% of Diameter				
Design Wavelength	588 nm				

- a. Click Link for Detailed Specifications on the Substrate
- b. Much like surface flatness for flat optics, spherical surface power is a measure of the deviation between the surface of the curved optic and a calibrated reference gauge, typically for a 633 nm source, unless otherwise stated. This specification is also commonly referred to as surface fit

Plano-Convex lenses have a positive focal length and approach best form for infinite and finite conjugate applications. Please click here for details concerning Best Form Lenses. These lenses focus a collimated beam to the back focus and collimate light from a point source. They are designed with minimal spherical aberration

and have a focal length which can be calculated using a simplified thick lens equation:

f = R/(n-1),

where n is the index of refraction and R is the radius of curvature of the lens surface.

Usage:

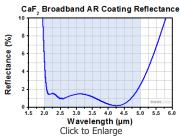
To minimize the introduction of spherical aberrations, light should be bent gradually as it propagates through the lens. Therefore, when using a plano-convex lens to focus a collimated light source, the collimated light should be incident on the curved surface. Similarly, when collimating a point source of light, the diverging light rays should be incident on the planar surface of the lens.





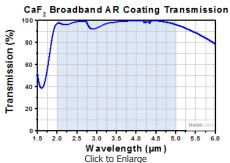
Selection Guide						
Calcium Fluoride Lenses	Other MIR Lenses	Other Spherical Singlets				

GRAPHS



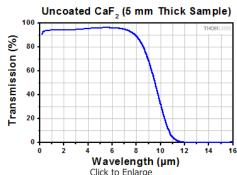
Click Here for an Excel File with Plot Data Shown above is a graph of the measured percent reflectance of the enhanced AR coating as a function of wavelength. The average reflectance in the 2 - 5 µm range is <1.25%. The blue shading indicates the region for which the AR coating is optnized. Performance outside of the specified range is not guaranteed and varies from lot to lot. The excel file above provides the coating curve data over an extended wavelength range.

2 - 5 µm AR Coating Graphs



Click to Enlarge
Click Here for an Excel File with Plot Data
Shown above is a graph of the measured percent transmission of the enhanced AR coating as a function of wavelength. The blue shading indicates the region for which the AR coating is optimized. Performance outside of the specified range is not guaranteed and varies from lot to lot. The excel file above provides the coating curve data over an extended wavelength range.

CaF₂ Transmission



Click to Enlarge
Click Here for an Excel File with Plot Data
Shown above is a graph of the measured transmission of an uncoated,
5 mm thick sample of CaF₂.

FOCAL LENGTH SHIFT

Wavelength-Dependent Focal Length Shift

The paraxial focal length of a lens is wavelength dependent. The focal length listed below for a given lens corresponds to the value at the design wavelength (i.e., the focal length at 588 nm). Since CaF₂ offers high transmission from 0.18 - 8.0 µm, users may wish to use these lenses at other popular wavelengths. Click on the icons below to view theoretically-calculated focal length shifts for wavelengths within the 0.18 - 8.0 µm range.

The blue shading indicates the region for which the AR coating is optimized. Please see the Graphs tab for more information.

Ø1/2" Plano-Convex Lenses

Item #	LA5315-E	LA5183-E	LA5458-E
Focal Length @ 588 nm	20.0 mm	50.0 mm	80.0 mm
Focal Length Shift (Click for Details)			
Raw Data (Click to Download)	Data	Data	Data

Ø1" Plano-Convex Lenses

Item #	LA5370-E	LA5763-E	LA5042-E	LA5817-E	LA5012-E	LA5714-E	LA5255-E	LA5464-E	LA5956-E	LA5835-E
Focal Length @ 588 nm	40.0 mm	50.0 mm	75.0 mm	100.0 mm	150.0 mm	200.0 mm	250.0 mm	500.0 mm	750.0 mm	1000.0 mm
Focal Length Shift (Click for Details)	2	-/	-	-/	2	2	-	2	2	2
Raw Data (Click to Download)	Data									

MOUNTING OPTIONS



Click to Enlarge LMR1 Fixed Mount with Ø1" Lens



Click to Enlarge CXY1A Translation Mount and SM1 Lens Tube Mounted in a 30 mm Cage System



Click to Enlarge LM2XY Translating Mount with Ø2" Lens



Click to Enlarge Ø1" Optic Mounted in a ST1XY-S XY Translator

Recommended Mounting Options for Thorlabs Lenses						
Mounts for Ø2 mm to Ø10 mm Optics						
					Fixed Lens Mounts and Mini-Series Fixed Lens Mounts for Small Optics, Ø5 mm to Ø10 mm	
Small Optic Adapters for Use with Standard Fixed Lens Mounts, Ø2 mm to Ø10 mm						
Manusta for CM/ON (CMO 7 mm) Ontice						
Mounts for Ø1/2" (Ø12.7 mm) Optics						
Fixed Lens Mount for Ø1/2" Optics						
Mini-Series Fixed Lens Mount for Ø1/2" Optics						
Translating Lens Mount for Ø1/2" Optics						
16 mm Cage System, XY Translation Mount for Ø1/2" Optics						
Ø1/2" Lens Tubes, Optional SM05RRC Retaining Ring for High-Curvature Lenses (See Below)						
Mounto for GAT (G25 A mm) Ontice						
Mounts for Ø1" (Ø25.4 mm) Optics						
iic iic iic iif iif iif iif iif						

LMR1	LMR1/M	Fixed Lens Mount for Ø1" Optics					
LM1XY	LM1XY/M	Translating Lens Mount for Ø1" Optics					
ST1XY-S	ST1XY-S/M	Translating Lens Mount with Micrometer Drives (Other Drives Available)					
CX	Y1A	30 mm Cage System, XY Translation Mount for Ø1" Optics					
(Var	ious)	Ø1" Lens Tubes, Optional SM1RRC Retaining Ring for High-Curvature Lenses (See Below)					
Ite	m #	Mount for Ø1.5" Optics					
Imperial	Metric	mount for \$1.5 Optics					
LMR1.5	LMR1.5/M	Fixed Lens Mount for Ø1.5" Optics					
(Var	ious)	Ø1.5" Lens Tubes, Optional SM1.5RR Retaining Ring for Ø1.5" Lens Tubes and Mounts					
Ite	m #	Mounts for Ø2" (Ø50.8 mm) Optics					
Imperial	Metric	mounts for 22 (250.6 min) optics					
LMR2	LMR2/M	Fixed Lens Mount for Ø2" Optics					
LM2XY	LM2XY/M	Translating Lens Mount for Ø2" Optics					
CX	(Y2	60 mm Cage System, XY Translation Mount for Ø2" Optics					
(Var	ious)	Ø2" Lens Tubes, Optional SM2RRC Retaining Ring for High-Curvature Lenses (See Below)					
Ite	m #	Adjustable Optic Mounts					
Imperial	Metric	Adjustable Optic Modifits					
LH1	LH1/M	Adjustable Mount for Ø0.28" (Ø7.1 mm) to Ø1.80" (Ø45.7 mm) Optics					
LH2	LH2/M	Adjustable Mount for Ø0.77" (Ø19.6 mm) to Ø2.28" (Ø57.9 mm) Optics					
VG100	VG100/M	Adjustable Clamp for Ø0.5" (Ø13 mm) to Ø3.5" (Ø89 mm) Optics					
SCL03	SCL03/M	Self-Centering Mount for Ø0.15" (Ø3.8 mm) to Ø1.77" (Ø45.0 mm) Optics					
SCL04	SCL04/M	Self-Centering Mount for Ø0.15" (Ø3.8 mm) to Ø3.00" (Ø76.2 mm) Optics					
LH160C	LH160C/M	Adjustable Mount for 60 mm Cage Systems, Ø0.50" (Ø13 mm) to Ø2.00" (Ø50.8 mm) Optics					
SCL60C	SCL60C/M	Self-Centering Mount for 60 mm Cage Systems, Ø0.15" (Ø3.8 mm) to Ø1.77" (Ø45.0 mm) Optics					

Mounting High-Curvature Optics

Thorlabs' retaining rings are used to secure unmounted optics within lens tubes or optic mounts. These rings are secured in position using a compatible spanner wrench. For flat or low-curvature optics, standard retaining rings manufactured from anodized aluminum are available from Ø5 mm to Ø4". For high-curvature optics, extra-thick retaining rings are available in Ø1/2", Ø1", and Ø2" sizes.

Extra-thick retaining rings offer several features that aid in mounting high-curvature optics such as aspheric lenses, short-focal-length plano-convex lenses, and condenser lenses. As shown in the animation to the right, the guide flange of the spanner wrench will collide with the surface of high-curvature lenses when using a standard retaining ring, potentially scratching the optic. This contact also creates a gap between the spanner wrench and retaining ring, preventing the ring from tightening correctly. Extra-thick retaining rings provide the necessary clearance for the spanner wrench to secure the lens without coming into contact with the optic surface.

Ø1/2" CaF₂ Plano-Convex Lenses, AR-Coated: 2 - 5 μm

Item #	Diameter	Focal Length	Diopter ^a	Radius of Curvature	Center Thickness	Edge Thickness ^b	Back Focal Length ^c	Reference Drawing
LA5315-E	1/2" (12.7 mm)	20.0 mm	+50.0	8.7 mm	4.3 mm	1.5 mm	17.0 mm	
LA5183-E	1/2" (12.7 mm)	50.0 mm	+20.0	21.7 mm	2.5 mm	1.5 mm	48.3 mm	0
LA5458-E	1/2" (12.7 mm)	80.0 mm	+12.5	34.7 mm	2.1 mm	1.5 mm	78.5 mm	

Suggested Fixed Lens Mount: LMR05(/M)

- a. Reciprocal of the Focal Length in Meters
- b. Edge thickness given before 0.2 mm at $45\ensuremath{^\circ}$ typical chamfer.
- c. Measured at the design wavelength, 588 nm.

Part Number	Description	Price	Availability

LA5315-E	Ø1/2" CaF ₂ Plano-Convex Lens, f = 20 mm, AR-Coated: 2 - 5 μm	\$155.62	Today
LA5183-E	Ø1/2" CaF ₂ Plano-Convex Lens, f = 50 mm, AR-Coated: 2 - 5 μm	\$158.00	Today
LA5458-E	Ø1/2" CaF ₂ Plano-Convex Lens, f = 80 mm, AR-Coated: 2 - 5 μm	\$146.12	Today

Ø1" CaF₂ Plano-Convex Lenses, AR-Coated: 2 - 5 μm

Item #	Diameter	Focal Length	Dioptera	Radius of Curvature	Center Thickness	Edge Thickness ^b	Back Focal Length ^c	Reference Drawing
LA5370-E	1" (25.4 mm)	40.0 mm	+25.0	17.4 mm	7.5 mm	2.0 mm	34.7 mm	
LA5763-E	1" (25.4 mm)	50.0 mm	+20.0	21.7 mm	6.1 mm	2.0 mm	45.7 mm	
LA5042-E	1" (25.4 mm)	75.0 mm	+13.3	32.5 mm	4.6 mm	2.0 mm	71.8 mm	
LA5817-E	1" (25.4 mm)	100.0 mm	+10.0	43.4 mm	3.9 mm	2.0 mm	97.3 mm	
LA5012-E	1" (25.4 mm)	150.0 mm	+6.7	65.1 mm	3.3 mm	2.0 mm	147.7 mm	_
LA5714-E	1" (25.4 mm)	200.0 mm	+5.0	86.8 mm	2.9 mm	2.0 mm	198.0 mm	•
LA5255-E	1" (25.4 mm)	250.0 mm	+4.0	108.5 mm	2.7 mm	2.0 mm	248.1 mm	
LA5464-E	1" (25.4 mm)	500.0 mm	+2.0	216.9 mm	2.4 mm	2.0 mm	498.3 mm	
LA5956-E	1" (25.4 mm)	750.1 mm	+1.3	325.4 mm	2.2 mm	2.0 mm	748.5 mm	
LA5835-E	1" (25.4 mm)	1000.0 mm	+1.0	433.9 mm	2.2 mm	2.0 mm	998.6 mm	

Suggested Fixed Lens Mount: LMR1(/M)

- a. Reciprocal of the Focal Length in Meters
- b. Edge thickness given before 0.2 mm at 45° typical chamfer.
- c. Measured at the design wavelength, 588 nm.

Part Number	Description	Price	Availability
LA5370-E	Ø1" CaF ₂ Plano-Convex Lens, f = 40 mm, AR-Coated: 2 - 5 μm	\$212.64	Today
LA5763-E	Ø1" CaF ₂ Plano-Convex Lens, f = 50 mm, AR-Coated: 2 - 5 μm	\$224.51	Today
LA5042-E	Ø1" CaF ₂ Plano-Convex Lens, f = 75 mm, AR-Coated: 2 - 5 μm	\$261.33	Today
LA5817-E	Ø1" CaF ₂ Plano-Convex Lens, f = 100 mm, AR-Coated: 2 - 5 μm	\$148.49	Today
LA5012-E	Ø1" CaF ₂ Plano-Convex Lens, f = 150 mm, AR-Coated: 2 - 5 µm	\$160.36	Today
LA5714-E	Ø1" CaF ₂ Plano-Convex Lens, f = 200 mm, AR-Coated: 2 - 5 µm	\$161.56	Today
LA5255-E	Ø1" CaF ₂ Plano-Convex Lens, f = 250 mm, AR-Coated: 2 - 5 µm	\$186.51	Today
LA5464-E	Ø1" CaF ₂ Plano-Convex Lens, f = 500 mm, AR-Coated: 2 - 5 μm	\$154.44	Today
LA5956-E	Ø1" CaF ₂ Plano-Convex Lens, f = 750 mm, AR-Coated: 2 - 5 μm	\$160.36	Today
LA5835-E	Ø1" CaF ₂ Plano-Convex Lens, f = 1000 mm, AR-Coated: 2 - 5 µm	\$158.00	7-10 Days

